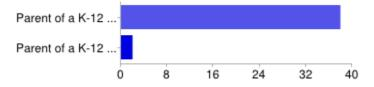
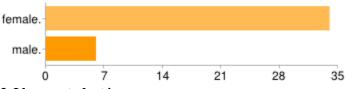
# 40 responses

## **Summary Parent Survey**

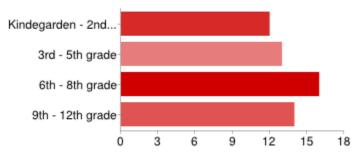
## 1. Select one of the following.



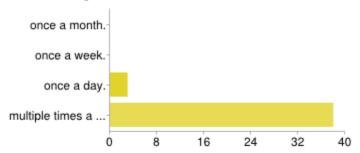




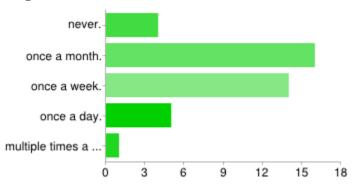
#### 3. I have a student in



## 4. I use a computer



#### 5. I go to teacher websites



Parent of a	3	95%
K-12	8	
student		
Parent of a K-12	2	5%

student and a K-12

educator

People may select more than one checkbox, so percentages may add up to more than 100%.

female.	34	85%
male.	6	15%

People may select more than one checkbox, so percentages may add up to more than 100%.

Kindergarten - 2nd grade	12	30%
3rd - 5th grade	13	33%
6th - 8th grade	16	40%
9th - 12th grade	14	35%

People may select more than one checkbox, so percentages may add up to more than 100%.

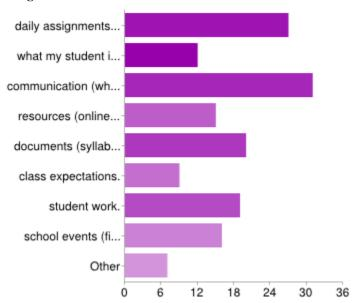
once a month.	0	0%
once a week.	0	0%
once a day.	3	8%
multiple times a day.	38	95%

People may select more than one checkbox, so percentages may add up to more than 100%.

never.	4	10%
once a month.	16	40%
once a week.	14	35%
once a day.	5	13%
multiple times a day.	1	3%

People may select more than one checkbox, so percentages may add up to more than 100%.

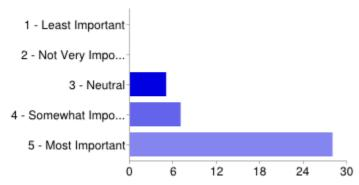
#### 6. I go to teacher websites to look for



daily assignments/homework.	27	68%
what my student is learning (standards).	12	30%
communication (what is coming up, what to study, teacher background, etc).	31	78%
resources (online games, additional links, extra help, etc).	15	38%
documents (syllabus, notes, worksheets. etc).	20	50%
class expectations.	9	23%
student work.	19	48%
school events (field trips, PTA meetings, school performance, conferences, etc)	16	40%
Other	7	18%

People may select more than one checkbox, so percentages may add up to more than 100%.

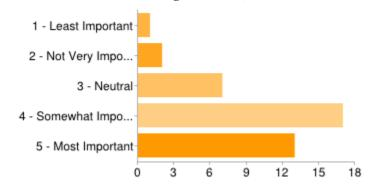
## 7. Rate the following based on what you want to see on a teacher website. - Daily assignments/homework



I - Least Important	0	0%
2 - Not Very Important	0	0%
3 - Neutral	5	13%
4 - Somewhat Important	7	18%
5 - Most Important	28	70%

#### 7. Rate the following based on what you want to see on a teacher website.

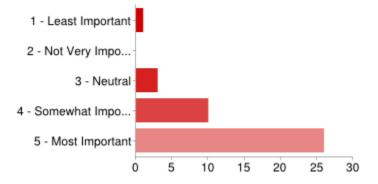
- What students are learning (standards)



1 - Least Important	1	3%
2 - Not Very Important	2	5%
3 - Neutral	7	18%
4 - Somewhat Important	17	43%
5 - Most Important	13	33%

#### 7. Rate the following based on what you want to see on a teacher website.

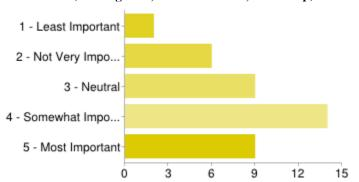
- Communication (what is coming up, what to study, teacher information)



1 - Least Important	1	3%
2 - Not Very Important	0	0%
3 - Neutral	3	8%
4 - Somewhat Important	10	25%
5 - Most Important	26	65%

#### 7. Rate the following based on what you want to see on a teacher website.

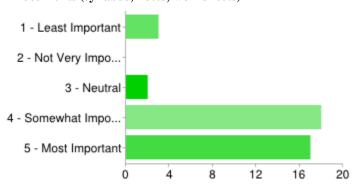
- Resources (online games, additional links, extra help)



1 - Least Important	2	5%
2 - Not Very Important	6	15%
3 - Neutral	9	23%
4 - Somewhat Important	14	35%
5 - Most Important	9	23%

## 7. Rate the following based on what you want to see on a teacher website.

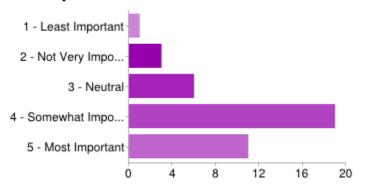
- Documents (syllabus, notes, worksheets)



1 - Least Important	3	8%
2 - Not Very Important	0	0%
3 - Neutral	2	5%
4 - Somewhat Important	18	45%
5 - Most Important	17	43%

### 7. Rate the following based on what you want to see on a teacher website.

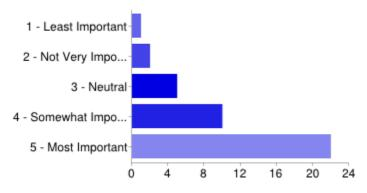
- Class expectations



1 - Least Important	1	3%
2 - Not Very Important	3	8%
3 - Neutral	6	15%
4 - Somewhat Important	19	48%
5 - Most Important	11	28%

## 7. Rate the following based on what you want to see on a teacher website.

- Student work



1 - Least Imp	ortant	1	3%
2 - Not Very	Important	2	5%
3 - Neutral		5	13%
4 - Somewha Important	t	10	25%
5 - Most Imp	ortant	22	55%